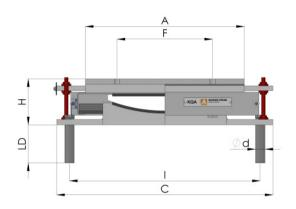
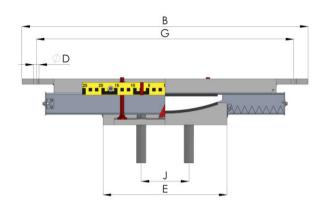


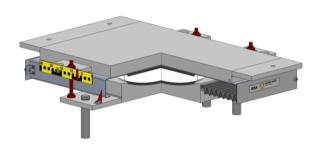
ORDER NO.: 203613 EDITOR: BOUNDS DATE: 11.02.2019

BUILDING: Soham Bridge - BR1

## **Dimensions of KGA-Bearings**







The above given sketch only for the illustration and the numbers of the screws and dowels / studs are to be read from the below given table. Please see I, J, F, G dimensions to consider the numbers of the screws. Example= J= 1x110 means 2 screws/dowels at this side with a distance of 110 mm. The above illustrated bearing, shows the bearing with elements, not included automatically in every offer. For scope of configuration offer description is relevant.

Pos	Туре	Stck	Vmax [kN]	Vmin [kN]	w [mm]	Α	В	С	Е	F	G	Н	I	J	d x LD	D	Screw
2	KGA	1	18000	5000	80	580	880	770	590	1 x 80	780	126,8	670	1 x 110	40x240	25	M24

PAGE:

1